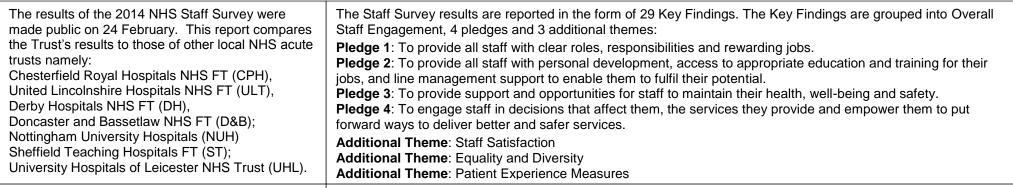
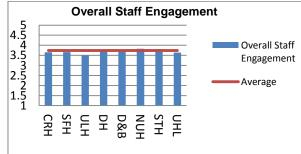
2014 NHS Staff Survey – Comparison of Trust results to other local NHS trusts.



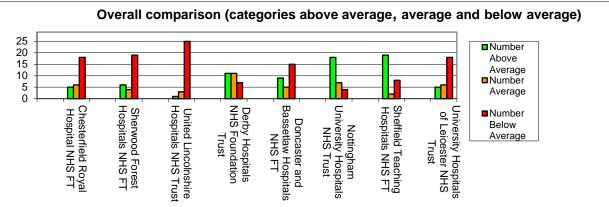


The possible score ranges from 1 to 5 with 1 indicating that staff are poorly engaged with their work, their team and their trust) and 5 indication that staff are highly engaged. The Trust's score of 3.66 is below (worse) than the average of 3.74 when compared with trusts of a similar type.

Equality & Diversity The Trust compares favourably with regard to Equality & Diversity with 2 of the 3 of the Key Findings above average, although the third (% having equality & diversity training in last 12 months) is below average.

Patient Experience Measures Chesterfield Royal Hospital NHS FT Sherwood Forest Hospitals NHS FT United Lincolnshire Hospitals NHS Trust Derby Hospitals NHS Foundation Trust Doncaster and Bassetlaw Hospitals NHS FT Nottingham University Hospitals NHS Trust Sheffield Teaching Hospitals NHS FT

University Hospitals of Leicester NHS Trust



This graph summarises the number of Key Findings above average, average or below average (i.e. the national average for acute trusts in England) for the Trust and each of the comparator trusts. The Trust's results have deteriorated gradually over the last few years. This has coincided with a period of significant challenge for the Trust.

