
# **Audiology Services**





# Q: Will I have normal hearing with my hearing aid in?

**A:** No, the hearing aid can only work with the hearing that you have left. It will sound strange to start off with. With perseverance, it will make sound more natural and help take the strain out of listening.

# Q: What if I don't like the sound of my own voice?

**A:** Again, to start with, this may sound a little unfamiliar to you but after two weeks this should subside with regular use of the hearing aid.

# Q: What if I find the hearing aid uncomfortable to wear?

**A:** Try to wear it for short periods at a time. If the hearing aid is causing you pain, then make an appointment to come in and see us on a repair session.

# Q: In which situations may I still have difficulty?

**A:** In large, noisy places such as restaurants and supermarkets. Also in cars, at family parties or large gatherings and generally where there is a lot of background noise.

## Q: How do I get used to wearing a hearing aid?

**A:** By wearing the hearing aid you are teaching yourself to listen again. It takes time to get used to all the new background noises and hearing speech can be a little strange to start with. The more you wear the hearing aid, the quicker you will get used to them.

## Q: I've been given two hearing aids, should I wear them both together?

**A:** Wearing two hearing aids gives a much more balanced natural sound. It will also be easier to locate where sounds are coming from. The aids have been programmed as a pair and if you only wear one aid, the settings may be incorrect for your hearing loss.

## Q: How often should I wear the aid?

**A:** Ideally all day every day - the more they are in the ears, the better. Sometimes it may not be obvious how much you can hear with it but stick with it as much as you can. Remember, you never know when you might need to hear something important such as the telephone or doorbell!

# Q: Can I use any other devices to help with my hearing?

**A:** Yes, Adult Deaf & Visual Impairment Service (ADVIS) provide a county-wide service for deaf people. They can help with extra equipment designed to help with things such as doorbells, telephones and televisions. Contact details are on the back of this booklet or your audiologist can give you further information.

# Using your hearing aid(s) with the phone

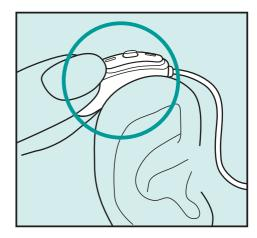
The most important thing to remember when using the phone is that you should hold the receiver to the hearing aid(s) and **NOT** your ear. As a hearing aid user, any sound now passes through your hearing aid before reaching your ear. The picture opposite shows an example of how to achieve this.



# Putting on the hearing aid with dome or SlimTip

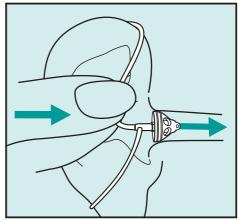
1

Place the hearing aid behind your ear.



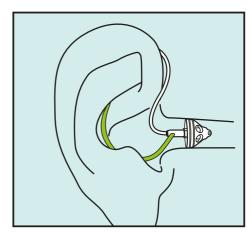
2

Insert the earpiece into your ear canal.




3

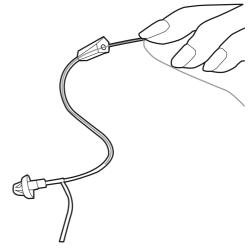
If there is an anchor attached to the earpiece, tuck it into the bowl of your ear to secure your hearing aid.



# **Your Hearing Aid** Cleaning the slim tube and domes



- 1. Hold the slim tube in one hand and the hearing aid in the other hand.
- **2.** Unscrew the top of the slim tube and detach it from the hearing aid.
- **3.** Use a damp cloth to clean the outside of the slim tube and the dome.
- **4.** Using the cleaning rod provided in the kit, gently insert the cleaning rod where the slim tube attaches to the hearing aid. Push the rod all the way through the tube and out through the dome.



Note: The slim tubes and domes should never be rinsed or submerged in water as water drops may become lodged in the tube, block sound or damage the electrical components of the hearing aid.

**5.** Once the slim tube has been cleaned, reattach it by gently screwing it back on to the hearing aid.

# **Common problems**

# If the hearing aid doesn't seem to be working, check:

- The hearing aid is switched on
- You have not switched it to the 'Loop' setting by accident
- If your hearing aid has a volume control, check that this is not turned right down.
   If it is, adjust it to the correct level
- If your hearing aid has a programme button/switch it may be on the wrong programme or may be muted. Your audiologist should have shown you how to use this control
- The battery is in the right way round
- Try putting in a new battery
- Take your hearing aid out and check that the earmould is not blocked with wax
- The tubing is not twisted, squashed or split
- Whether there are droplets of condensation in the tubing. If there are, gently remove the earmould from the aid and blow down the tubing to remove the droplets.

# If the hearing aid is whistling, squealing, sizzling or buzzing:

- This could be 'feedback', which happens when sound from your hearing aid leaks out and gets picked up by its microphone
- You may not have the earmould in properly - push it gently to check. If not, please refer to page 4 to re-insert it
- You may have excess wax in your ears

   ask your Practice Nurse or GP to check your ears
- If your hearing aid has a volume control, check whether the volume is too high
- If your aid is buzzing, check whether you have switched to the 'Loop' setting by accident.

# You may need to ask your audiology service for help if:

- Your slim tube is damaged or does not fit snugly enough.
- The hook part of the hearing aid has cracked or come loose.
- The tubing has split and needs replacing.

#### **Care and Maintenance**

• Your slim tube is damaged or does not fit snugly enough.

If you have checked everything, but your hearing aid is still not working, please contact the department on 01623 622515 ext. 4692 to discuss your problems with an audiologist. Email enquires: sfh-tr.audiologyhearingaid repairs@nhs.net

# Your hearing aid needs to be serviced every six months.

Please note that we do not send out a reminder for servicing. It is the responsibility of the patient to have their hearing aid(s) serviced regularly. Spare tubing can be obtained from the audiology department. Please contact the department on 01623 622515, extension 4672 with your request. Email requests: sfh-tr. audiologyhearingaidrepairs@nhs.net

# Your NHS book / card can be used to exchange used hearing aid batteries at the following centres:

#### Mansfield/Forest Town

Bull Farm Primary Care Centre Millennium Business Park Concorde Way

Mansfield

01623 621 059

Oak Tree Lane Health Centre Jubilee Way South Oak Tree Lane Estate

Mansfield

01623 651 261

Millview Surgery
1A Goldsmith Street
Mansfield

01623 649 528

Crown Medical Centre Crown Farm Way Forest Town, Notts NG19 0FW

01623 626 132

#### **Mansfield Woodhouse**

Health Centre Church Street Mansfield Woodhouse

01623 420 692

#### Sutton-in-Ashfield

Oates Hill Surgery 2 Forest Street Sutton-in-Ashfield

01623 557 136

#### Ravenshead

Ravenshead Surgery 30 Longdale Avenue Ravenshead

01623 794 222

#### **Shirebrook**

Shirebrook Health Centre 17 Patchwork Road Shirebrook

01623 742420

#### Kirkby-in-Ashfield

Rehab Centre, Reception 2 Ashfield Community Hospital Kirkby-in-Ashfield

01623 784 723

#### Warsop

Warsop Health Centre Church Street Warsop

01623 845 683

#### Rainworth

Rainworth Health Centre Warsop Lane Rainworth

01623 794 293

#### **Farnsfield**

The Surgery Station Lane Farnsfield

01623 882 289

#### **Newark**

Newark Hospital Boundary Road Newark

01636 681 681

Newark Health Centre 14-22 Portland Street, Newark NG24 4XG

## 01636 652500

#### Collingham

Collingham Medical Centre High Street Collingham Newark

01636 892156

#### **Bilsthorpe**

Bilsthorpe Surgery 35 Mickledale Lane Bilsthorpe

01623 870230

#### **Pleasley**

Pleasley Surgery Chesterfield Road Pleasley

01623 810249

#### Selston

Selston Community Unit 139 Nottingham Road Selston

01773 810 245

#### **Blidworth**

Abbey Medical 59 Mansfield Road Blidworth

01623 795 461

#### Southwell

Southwell Medical Centre The Ropewalk Southwell

01636 813 561

#### Edwinstowe

Edwinstowe Health Centre High Street Edwinstowe

01623 822 303

#### Ollerton

Ollerton Health Centre Church Circle New Ollerton

01623 860 471

#### **Sutton-on-Trent**

Sutton-on-Trent Surgery Hounsfield Way Sutton-on-Trent Newark

01636 821023

Recycle your old batteries. Return your old batteries when obtaining new ones, unless instructed otherwise. Some supermarkets now have a battery recycling point - use these to dispose of unwanted/used batteries.

### **Sherwood Forest Hospitals NHS Foundation Trust**

Audiology Services Newark Hospital Boundary Road

Newark

Nottinghamshire

NG24 4DE

Replacement batteries, tubes and cleaning

wires: **01623 622515 ext 4672**Hearing aid repairs and advice: **01623 622515 ext 4692** 

All email enquires:

sfh-tr.audiologyhearingaidrepairs@nhs.net

#### **Adult Deaf and Visual Impairment Service**

Welbeck House Darwin Drive Sherwood Energy Village New Ollerton NG22 9FF

Telephone: **0300 500 80 80** 

#### **Further sources of information**

NHS Choices: www.nhs.uk/conditions
Our website: www.sfh-tr.nhs.uk

## **Patient Experience Team (PET)**

PET is available to help with any of your compliments, concerns or complaints, and will

ensure a prompt and efficient service.

**Audiology Services** 

Clinic 8, King's Treatment Centre

King's Mill Hospital
Mansfield Road
Sutton-in-Ashfield
Nottinghamshire NG17 4JL

Replacement batteries, tubes and cleaning

wires: **01623 622515 ext 4672** Hearing aid repairs and advice: **01623 622515 ext 4692** 

All email enquires:

sfh-tr.audiologyhearingaidrepairs@nhs.net

Mobile: 07342 063969

Email: advis.duty@nottscc.gov.uk C2Hear, Interactive multimedia videos on hearing aids and how to hear well:

www.c2hearonline.com.
Advanced Bionics - Rehab Portal
www.abrehabportal.com

**King's Mill Hospital:** 01623 672222 **Newark Hospital:** 01636 685692

Email: sfh-tr.PET@nhs.net

If you would like this letter or information in an alternative format, for example large print or easy read, or if you need help with communicating with us, for example because you use British Sign Language, please let us know. You can call the Patient Experience Team on 01623 672222 or email sfh-tr.PET@nhs.net

This document is intended for information purposes only and should not replace advice that your relevant health professional would give you. External websites may be referred to in specific cases. Any external websites are provided for your information and convenience. We cannot accept responsibility for the information found on them. If you require a full list of references for this leaflet, please email sfh-tr.patientinformation@nhs.net or telephone 01623 622515, extension 6927.

To be completed by the Communications office

Leaflet code: PIL201912-03-SLMT Created: June 2014 / Revised: October 2020

Review Date: October 2021