## Board of directors Meeting

# Report

Subject: Integrated Performance Report - Exception Summary Report Date: 27 November 2014 Author: Simon Evans/Lisa Sperring/Rebecca Stevens Lead Director: Jacqui Tuffnell, Director of Operations

Executive Summary Performance Summary: October 2014

#### Monitor Compliance

The Trusts performance for Q3 14/15 is 2 Monitor compliance points these are due to underachievement against A&E 4 hour wait and C-Difficile.

As a consequence of the Trusts financial and governance risk ratings the Trust remains in breach of its authorisation with automatic over-ride applying a red governance risk rating.

## Acute Contract

## <u>RTT</u>

For the second month in a row the Trust maintained achievement of all 3 RTT standards. The specialty level detail is shown below:

	General Surgery	Urology	T&O	ENT	Ophthalmology	MaxFax	Plastic Surgery	Thoracic Surgery	Gastroenterology	Cardiology	Dermatology	Respiratory Medicine	Neurology	Rheumatology	Geriatrics	Gynaecology	Other	Total
Incomplete	94.0%	94.1%	<b>90.7%</b>	94.2%	96.7%	94.1%	94.2%	75.0%	94.9%	94.7%	95.1%	91.9%	92.5%	99.2%	97.1%	97.1%	95.1%	94.4%
Admitted	91.0%	90.3%	87.2%	89.1%	94.8%	77.2%	94.1%	-	100.0%	100.0%	95.5%	-	100.0%	-	-	94.6%	94.6%	91.3%
Non Admitted	94.7%	94.4%	91.6%	96.9%	96.9%	87.9%	100.0%	-	89.3%	92.8%	96.7%	92.9%	93.9%	97.4%	99.6%	99.3%	97.5%	95.7%

The Trust reported no patients waiting over 52 weeks at the end of October.

The Divisional Mangement Teams continue to manage the PTL closely in order to reduce the number of patients waiting over 18 weeks. The longest waiting patients are detailed below, all of which will be treated during November.

	Current Week Group	Key Information	Source
1	48 Weeks	Patient treated 17.11.14	Non Adm
2	47 Weeks	Patient Treated 11.11.14	Non Adm
3	46 Weeks	Pt added to W/lists TCI	Non Adm
4	46 Weeks	Patient treated 06.11.14	Adm
5	46 Weeks	patient treated 07.11.14	Non Adm
6	45 Weeks	Clock stopped 10.11.14	Non Adm

The Trust's Incomplete pathway performance has improved further in October, with the

number of patients waiting over 18 weeks for treatment reducing to 819 which is a significant decrease from 1054 in August and shows the most improved position so far this year. This is a significant achievement and is representative of the work undertaken in the Divisions to achieve recovery and ongoing sustainability of the Trusts RTT performance.

#### Specialty Performance

The Trust achieved the Non Admitted standard in October by a greater margin than September but did have an increased number of failing specialties, these were General Surgery, Urology, T&O, Maxillofacial, Paediatric Surgery, Pain Management, Gastroenterology, Cardiology, Respiratory and Neurology.

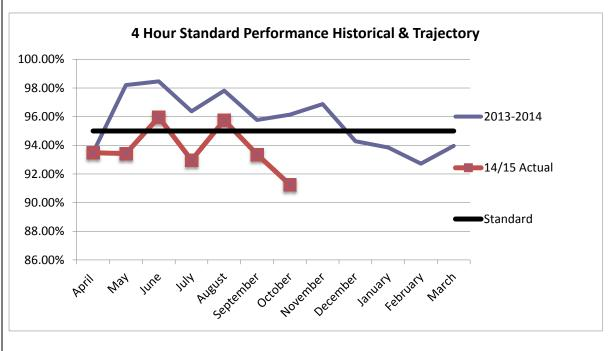
Admitted performance achieved bottom line performance in October in all specialties except T&0, ENT & Maxillofacial.

All but 3 specialties, T&O, Thoracic Surgery and Respiratory Medicine failed to achieve the Incomplete standard in September.

From November the Divisional Management Teams have all substantive appointments in place. This will enable the teams to focus on in-depth validation of data quality issues within the PTL to ensure achievement going forward, with the exception Trauma & Orthopaedics which included in the NHSE recovery plan, which will be complete by December 2014.

## <u>ED</u>

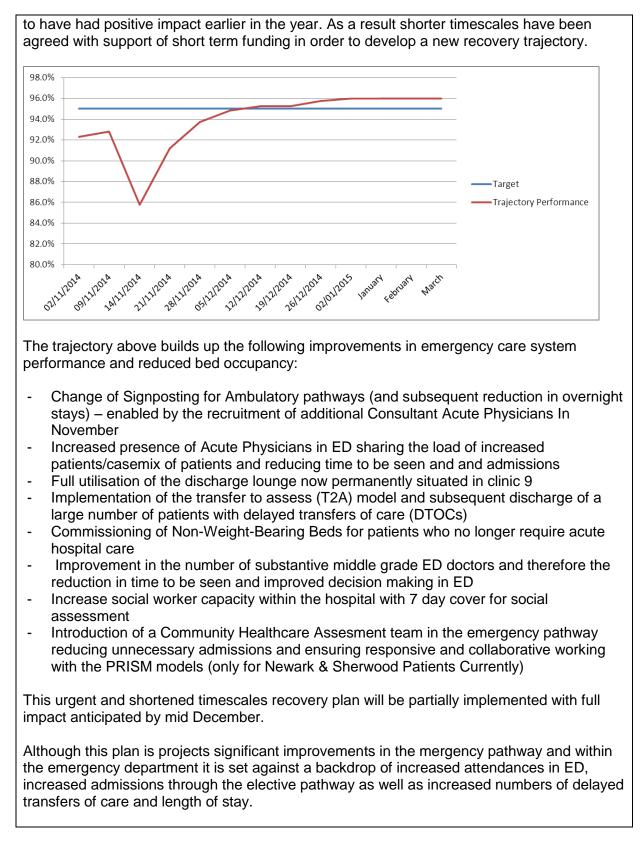
The Emergency Department Standard of 95% was not achieved in October. Winter pressures on the emergency pathway that started in Septermber have continued throughout October and despite escalation of mitigating actions only 91.3% performance was achieved.



An urgent recovery plan has been subsequently contstructed extending and bringing forward actions in and outside of the trust in order to reduce bed occupancy which will in-turn improve emergency pathway flow and 4-hour ED performance.

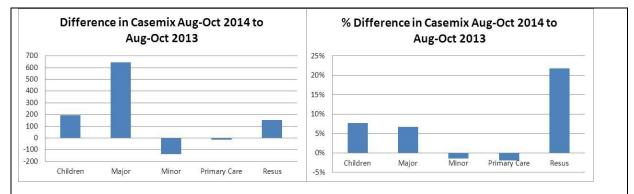
In collaboration with other mid-nottinghamshire health and social care agencies an extended Urgent Care Working Group was convened to escalate system wide schemes that were due Sherwood Forest Hospitals NHS

**NHS Foundation Trust** 





**NHS Foundation Trust** 



The marked difference in 4-hour performance in October shows the impact of such high utilisation of acute inpatient capacity and does demonstrate the risk of sustaining above 95% inpatient bed capacity. It is extremely unlikely that without the full effect of the external demand management and DTOC reductions the trust will achieve the 4 hour standard for the remainder of the year. However should these schemes deliver in the timescales described the 4 hour target be achieved and indeed improved performance to 96% is achievable.

#### Un-coded Activity

The level of un-coded admitted patient care spells at the 5th working day of the month has sustained performance at 6.3% (469 fce's) against the Clinical Commissioning Group target of 20%. This has been achieved by 2 Agency Coders (equating to 1.5wte) beginning working at the Trust in July 2014 and additional hours being offered to the clinical coding team which ceased at the end of October 2014. Performance is being closely monitored during November 2014 to ensure the backlog does not significantly increase.

The volume of un-coded episodes impacts the calculated HSMR rate as any patients not fully coded will fall within residual coding and not into the actual diagnosis group creating an incorrect HSMR rate, the rate is corrected on receipt of the final SUS reconciliation date for the relevant month. It is anticipated for the November SUS submission the level of October un-coded FCEs will approximately be 258 (3.3%).

#### **ASI** Rates

There are still issues with the number of patients waiting to be allocated appointments at SFHFT and additional capacity is in place to cope with current demand as this is an ongoing pressure. The overall ASI list has reduced by half since the end June 2014 and it should be noted that the Trust is experiencing a significant challenge in Maxillo-Facial surgery with an influx of referrals due to other providers removing their service from Choose and Book creating capacity and demand pressures.

At specialty level the ASI pressures are focused in Dermatology, Orthopaedics, Ophthalmology and Lower GI (Medical).

The Trust remains unable to provide the percentage of ASI's since June as the DH have informed Trusts that reports will no longer be produced due to changes in Information Governance rules covering patient identifiable data. Stating the data used to produce the report is under review and that currently no alternative is available. However, it is expected that a retrospectively monthly report will be made available to Trusts.

#### Cancer

In October the Trust is projecting achievement of 2WW Referral to 1<sup>st</sup> Appointment standard

at 93.6%, this is due to ongoing specialty performance monitoring being undertaken along with additional outpatient capacity being planned in to manage the demand.

2WW Breast Symtomatic is projected to achieve 100% Referral to 1<sup>st</sup> Appointment standard in October which was a significant improvement following failure of the standard in September.

In October the Trust is projecting to achieve all other Cancer Waiting Time standards with the exception of 62 day - 1<sup>st</sup> treatment standard. This is still an unvalidated position which will improve following inclusion of a number of tertiary patients but it is not expected to improve significantly enough to achieve the standard. There are currently Route Cause Analysis being undertaken to identify the reasons for these breaches which will be fed back through the Cancer Unit Management Board for action.

The Trust is currently projecting achievement of all cancer waiting times targets in Q3.

#### <u>Cdiff</u>

October performance continues to have a higher than trajectory number of patients being confirmed Trust attributable cases and for the quarter this financial year the Trust will not achieve the agreed quarterly standard. Further information in relation to actions being taken is contained in the Quality report.

#### Q3 14/15 Forecast Risks

As detailed above the key risks identified are:

- A&E 4hrs Wait achievement of 95% Monitor standard (high risk identified in narrative but not in the annual plan score template)
- Cdiff non-achievement of trajectory (identified as a risk at plan submission)
- ASI Rates breaching 5% Acute Contract Operational standard

### Recommendation

For the Executive Board to receive this high level summary report for information and to raise any queries for clarification.

Relevant Strategic Objectives (please mark in bold)				
Achieve the best patient experience	Achieve financial sustainability			
Improve patient safety and provide high quality care	Build successful relationships with external organisations and regulators			
Attract, develop and motivate effective teams				

Links to the BAF and Corporate Risk Register	
Details of additional risks associated with this paper (may include CQC Essential Standards, NHSLA, NHS Constitution)	
Links to NHS Constitution	Key Quality and Performance Indicators provide

Sherwood Forest Hospitals NHS Foundation Trust

	assurances on delivery of rights of patients accessing NHS care.
Financial Implications/Impact	The financial implications associated with any performance indicators underachieving against the standards are identified.
Legal Implications/Impact	Failure to deliver key indicators results in Monitor placing the trust in breach of its authorisation
Partnership working & Public Engagement Implications/Impact	
Committees/groups where this item has been presented before	The Board receives monthly updates on the reporting areas identified with the IPR.
Monitoring and Review	
Is a QIA required/been completed? If yes provide brief details	