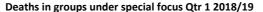
Reporting Learning from Deaths to Board



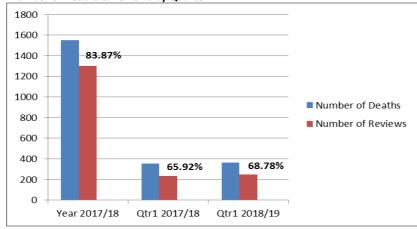
Learning from Deaths Dashboard Quarter 1 2018/19

Learning from Deaths Bashboard Quarter 1 2010/15					
Inpatient & Emergency Department		Reviews	%	Avoidability	
Deaths	Total	completed	Reviewed	Assessments	
Apr-18	128	108	84.38%	1	
May-18	116	89	76.72%	0	
Jun-18	118	52	44.07%	2	
Qtr 1	362	249	68.78%	3	
Year 18/19	362	249	68.78%	3	



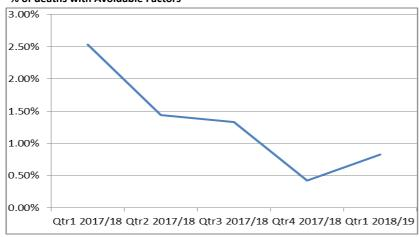
Group	Total
Learning Disability / Mental Health Patients	2
Deaths accepted by the coroner	55
Coroner's Inquest	7
STEIS SI	2
Internal Investigations	6





Key Learning/Themes identified - now incorporated into the Quality Priority Plan 2018/21 Ceilings of Care and early discussions with the patient and family about what to expect and how best to manage the last few weeks and/or days of life – this issue will be addressed through the implementation of the ResPECT Tool.

% of deaths with Avoidable Factors



Summary Hospital Mortality Index (SHMI)



