Reporting Learning from Deaths to Board

Sherwood Forest Hospitals NHS Foundation Trust

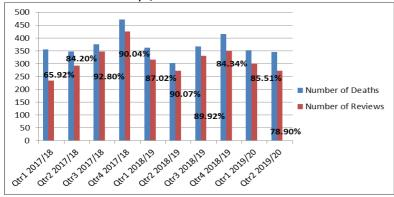
Learning from Deaths Dashboard Quarter 2 2019/20

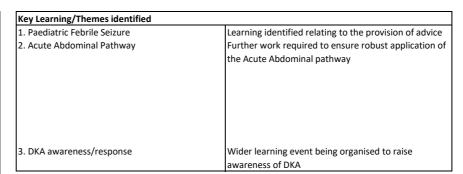
Total	Reviews completed	% Reviewed	Avoidability
	completed	Reviewed	A
106			Assessments
100	90	84.91%	TBC
110	92	83.64%	TBC
130	91	70.00%	TBC
352	301	85.51%	7
346	273	78.90%	0
		#DIV/0!	
		#DIV/0!	
698	574	82.23%	7
1446	1267	87.62%	11
1550	1300	83.87%	21
1	130 352 346 698 446	110 92 130 91 352 301 346 273 698 574 446 1267	110 92 83.64% 130 91 70.00% 352 301 85.51% 346 273 78.90% #DIV/0! #DIV/0! 698 574 82.23% 446 1267 87.62%

Deaths in groups under special focus Qtr 2 2019/20

Group	Total
Learning Disability / Mental Health Patients	5
STEIS SI	1
Internal Investigations	3
Investigations opened by the Coroner	11
Investigations converted to Inquests	2
Inquests opened without prior investigation	6
Investigations closed without Inquest	7
Concluded Inquests	11

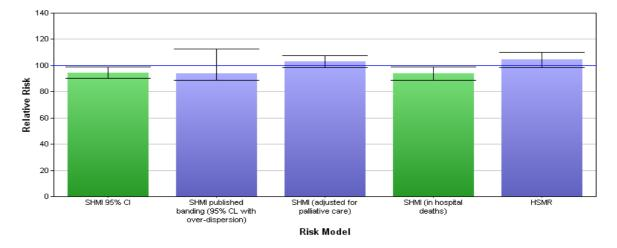
Number of Deaths & Reviews by Quarter





Summary Hospital Mortality Index (SHMI)

SHMI (with adjustments) and HSMR for June 2018 to May 2019



% of deaths with Avoidable Factors

